


## TWINLIGHT.COM.AU

## FITTING REPLACEMENT HEADLIGHT INSERTS TO AU XR6 & XR8

Each Twinlight headlamp comes with the following parts








#3 - Force a small screw driver under this lug and lever it up, then rotate the white clip 90 degrees. The clip can now be removed

## TO FIT THE NEW HEADLIGHT



#5 - Reconnect wires as removed

#1 - Fit 2 new white clips

#3- Place the new headlight onto the 3 black clips ensuring the headlight is rotated to the correct position



#4 - Use long nosed pliers to press the white clips into the aluminum plate